## Dirigo Health Monthly Numbers December 2008 Dirigo Health Agency 01/21/2008

Members by Employer Type

Total Members Served, DC + Parents	29,094	
The total number of members ever enrolled (beginning 01/01/2005) for any period of time in DirigoChoice or the MaineCare Parent Expansion		
New DC Members (un/subsidized)	45 (7/38)	
The number of new members enrolled in the reporting month. DirigoChoice subsidy is currently only available to new HCTC members, new employees of enrolled Small Groups, and new dependents of enrolled members.		
HCTC Members	91	
The number of members enrolled as Health Care Tax Credit members. HCTC is a Federal program that provides health care subsidies for workers who have lost their jobs due to off shoring.		
Total Enrolled DC Members	10,507	
The number of members enrolled in DirigoChoice in the reporting month.		
New DC Small Groups	3	
The number of new small groups enrolling in DirigoChoice in the reporting month.		
Total Enrolled DC Small Groups	604	
The number of small groups enrolled in DirigoChoice in the reporting month.		
Total Enrolled Parents	5,537	
The number of members enrolled in the MaineCare Parent Expansion in the reporting month.		
New Parents	42	
The number of new members enrolling in the MaineCare Parent Expansion.		

CY 2008 Member / Employee Share of coverage cost \$ 32,283,190 (45%)

Amount members and employers have paid for medical coverage in the calendar year. Percentage that amount represents of the total amount paid to the carrier for medical coverage.

#### CY 2008 Dirigo Share of coverage cost (subsidy) \$ 39,822,802 (55%)

Amount the Agency has paid for medical coverage in the calendar year. Percentage that amount represents of the total amount paid to the carrier for medical coverage.

Total amount paid to carrier for medical coverage.

CY 2008 total coverage cost

CY Member Months

#### 144,215 (100.99% to projected)

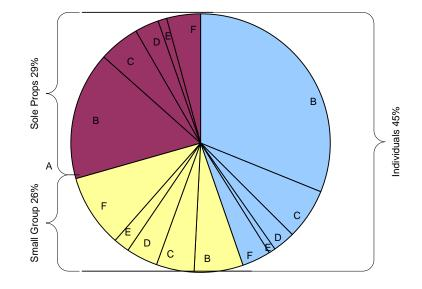
\$ 72,105,992 (100%)

Total volume of coverage in the calendar year. Member months equals the aggregate amount of each month's total enrollment in the calendar year. Percent to projected represents the difference between the actual member months and the Agency's latest projections for the calendar year.

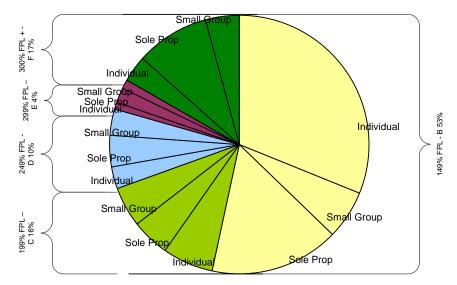
#### CY Subsidy PMPM \$277.62 (105.81% to projected)

Unit cost for the calendar year. PMPM (per member per month) represents total cost divided by total member months, and represents what the Agency pays (on average) for each member each month. Percent to projected represents the difference between the actual member months and the Agency's latest projections for the calendar year.

FY 2009 Member / Employee Share of coverage cost	\$ 14,293,215.28 (43%)
FY 2009 Dirigo Share of coverage cost (subsidy)	\$ 19,262,554.14 (57%)
FY 2009 total coverage cost	\$ 33,555,769 (100%)
FY Member Months	66,493 (102% to projected)
FY Subsidy PMPM	\$ 292.91 (107.43% to projected)

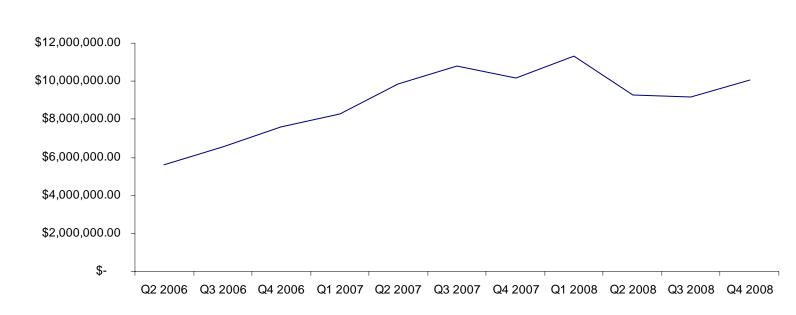


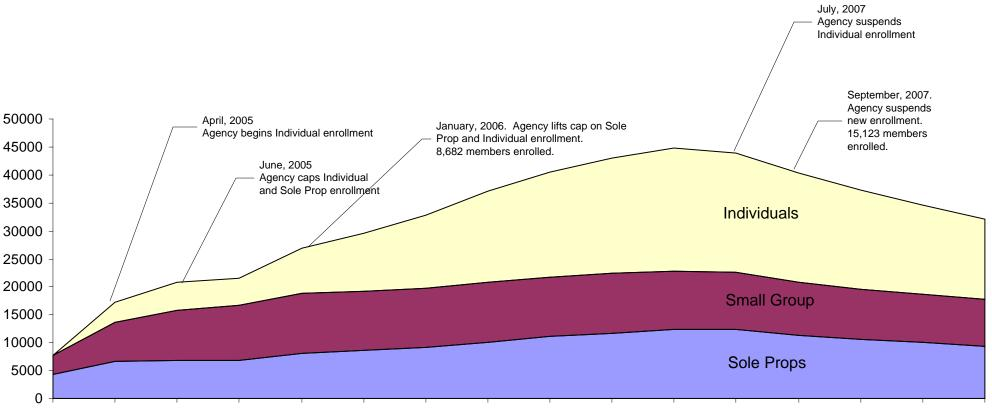
### Members by Discount Level



Notes:

# DirigoChoice Quarterly Enrollment and Cost Trends Q4 2008





Q1 2005 Q2 2005 Q3 2005 Q4 2005 Q1 2006 Q2 2006 Q3 2006 Q4 2006 Q1 2007 Q2 2007 Q3 2007 Q4 2007 Q1 2008 Q2 2008 Q3 2008 Q4 2008