Dirigo Health Monthly Numbers October 2008 Dirigo Health Agency 11/17/2008

Total Members Served, DC + Parents

28,957

The total number of members ever enrolled (beginning 01/01/2005) for any period of time in DirigoChoice or the MaineCare Parent Expansion

New DC Members (un/subsidized)

59 (15/44)

The number of new members enrolled in the reporting month. DirigoChoice subsidy is currently only available to new HCTC members, new employees of enrolled Small Groups, and new dependents of enrolled members.

HCTC Members

82

The number of members enrolled as Health Care Tax Credit members. HCTC is a Federal program that provides health care subsidies for workers who have lost their jobs due to off shoring.

Total Enrolled DC Members

10,878

The number of members enrolled in DirigoChoice in the reporting month.

New DC Small Groups

5

The number of new small groups enrolling in DirigoChoice in the reporting month.

Total Enrolled DC Small Groups

621

The number of small groups enrolled in DirigoChoice in the reporting month.

Total Enrolled Parents

5,526

The number of members enrolled in the MaineCare Parent Expansion in the reporting month.

New Parents

n

The number of new members enrolling in the MaineCare Parent Expansion.

CY 2008 Member / Employee Share of coverage cost

\$ 28,671,852 (47%)

Amount members and employers have paid for medical coverage in the calendar year. Percentage that amount represents of the total amount paid to the carrier for medical coverage.

CY 2008 Dirigo Share of coverage cost (subsidy)

\$ 32,409,248 (53%)

Amount the Agency has paid for medical coverage in the calendar year. Percentage that amount represents of the total amount paid to the carrier for medical coverage.

CY 2008 total coverage cost

\$ 61,081,100 (100%)

Total amount aid to carrier for medical coverage.

CY Member Months

123,050 (100.19% to projected)

Total volume of coverage in the calendar year. Member months equals the aggregate amount of each month's total enrollment in the calendar year. Percent to projected represents the difference between the actual member months and the Agency's latest projections for the calendar year.

CY Subsidy PMPM

\$ 263.38 (101.50% to projected)

Unit cost for the calendar year. PMPM (per member per month) represents total cost divided by total member months, and represents what the Agency pays (on average) for each member each month. Percent to projected represents the difference between the actual member months and the Agency's latest projections for the calendar year.

FY 2009 Member / Employee Share of coverage cost

\$ 10,154,078 (46%)

FY 2009 Dirigo Share of coverage cost (subsidy)

\$ 11,849,000 (54%)

FY 2009 total coverage cost

\$ 22,003,077 (100%)

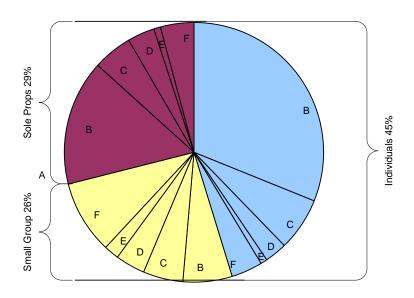
FY Member Months

45,308 (100.25% to projected)

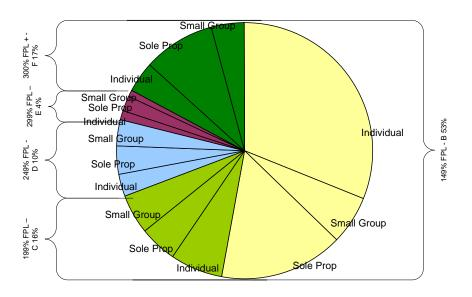
FY Subsidy PMPM

\$ 261.52 (103.17% to projected)

Members by Employer Type



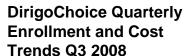
Members by Discount Level

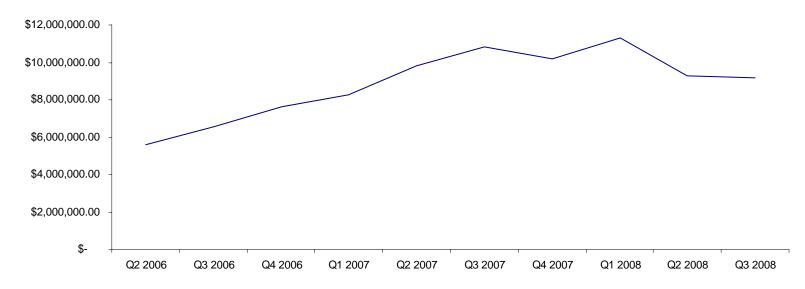


Notes

Parent Expansion numbers not updated from prior period.

Membership fees from July forward are not yet balanced out of cost of coverage (membership fees are passed though to HPHC and then returned to the Agency). This fact is responsible for 2.6% of the FY PMPM.





July, 2007

